

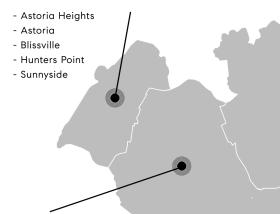
NEIGHBORHOOD MAP

NORTHWESTERN QUEENS



- Auburndale
- Bay Terrace
- Bayside
- Bellerose
- College Point
- Douglaston-Little Neck
- Floral Park
- Flushing Meadows/Corona Park
- Flushing

- Fresh Meadows
- Glen Oaks
- Hillcrest
- Kew Gardens Hills
- Malba
- Murray Hill
- Oakland Gardens
- Pomonok
- Utopia
- Whitestone



CENTRAL QUEENS

- Briarwood
- Corona
- East Elmhurst
- Forest Hills Gardens
- Forest Hills
- Glendale
- Jackson Heights
- Kew Gardens
- Maspeth
- Middle Village
- Rego Park
- Ridgewood
- Woodside

SOUTHWESTERN QUEENS

- Howard Beach
- Ozone Park
- Richmond Hill
- South Ozone Park
- Woodhaven



- Holliswood
- Jamaica Estates
- Jamaica Hills
- Jamaica - Laurelton
- Queens Village
- Rochdale
- Rosedale
- Springfield Gardens
- St. Albans

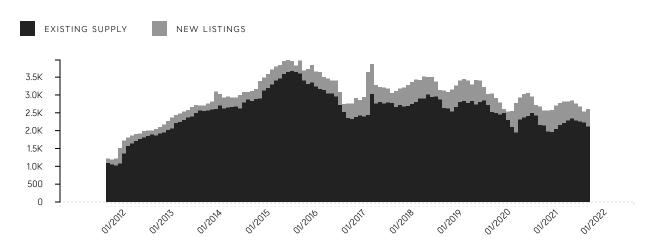
THE ROCKAWAYS

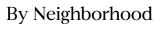
- Arverne
- Belle Harbor
- Breezy Point
- Broad Channel
- Far Rockaway
- Fort Tilden
- Jacob Riis Park
- Neponsit
- Rockaway Beach
- Rockaway Park
- Roxbury



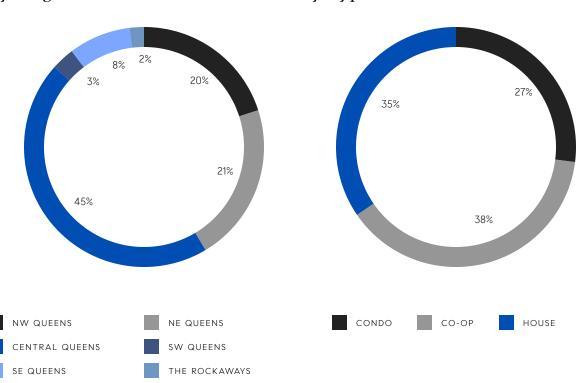
INVENTORY

Total Inventory



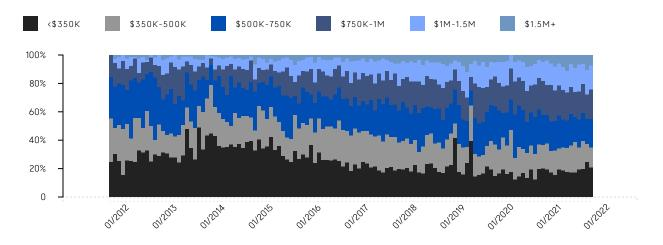


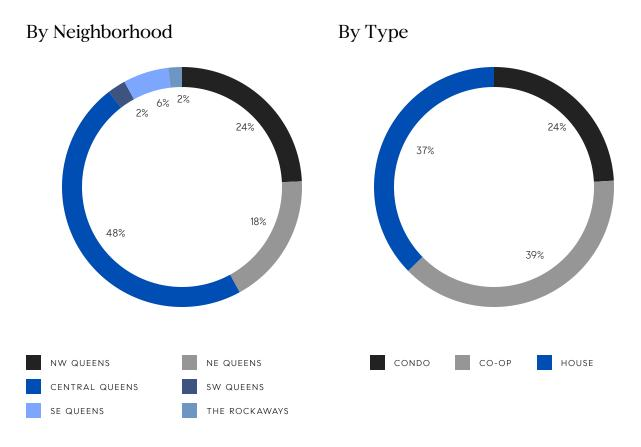
By Type



CONTRACTS SIGNED

Market Share By Price (Last Ask)





04

Queens Monthly Market Insights

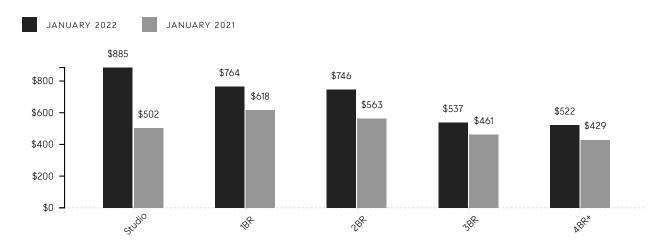
Compass

Queens Market Insights January 2022

OVERALL

	JAN 2022	DEC 2021	% CHANGE	JAN 2021	% CHANGE
AVERAGE SALE PRICE	\$751,509	\$733,186	2.5%	\$685,954	9.6%
MEDIAN SALE PRICE	\$640,000	\$672,045	-4.8%	\$642,000	-0.3%
AVERAGE PRICE PER SQUARE FOOT	\$676	\$590	14.6%	\$506	33.6%
AVERAGE DAYS ON MARKET	124	128	-3.1%	117	6.0%
AVERAGE DISCOUNT	3%	6%		6%	
INVENTORY	2,606	2,528	3.1%	2,670	-2.4%
CONTRACTS SIGNED	327	341	-4.1%	372	-12.1%

Average Price Per Square Foot



Queens Monthly Market Insights

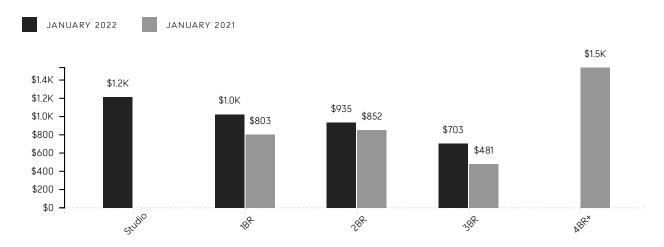
obbudge

Queens Market Insights January 2022

CONDOS

	JAN 2022	DEC 2021	% CHANGE	JAN 2021	% CHANGE
AVERAGE SALE PRICE	\$780,289	\$667,263	16.9%	\$638,524	22.2%
MEDIAN SALE PRICE	\$689,000	\$594,000	16.0%	\$567,299	21.5%
AVERAGE PRICE PER SQUARE FOOT	\$969	\$886	9.4%	\$831	16.6%
AVERAGE DAYS ON MARKET	173	156	10.9%	153	13.1%
AVERAGE DISCOUNT	3%	5%		3%	
INVENTORY	660	632	4.4%	721	-8.5%
CONTRACTS SIGNED	79	97	-18.6%	88	-10.2%

Average Price Per Square Foot



Queens Monthly Market Insights

Compass

Queens Market Insights January 2022

CO-OPS

	JAN 2022	DEC 2021	% CHANGE	JAN 2021	% CHANGE
AVERAGE SALE PRICE	\$383,207	\$361,525	6.0%	\$353,727	8.3%
MEDIAN SALE PRICE	\$352,000	\$331,500	6.2%	\$330,000	6.7%
AVERAGE PRICE PER SQUARE FOOT	\$469	\$437	7.3%	\$430	9.1%
AVERAGE DAYS ON MARKET	124	130	-4.6%	107	15.9%
AVERAGE DISCOUNT	2%	5%		6%	
INVENTORY	1,057	1,047	1.0%	1,026	3.0%
CONTRACTS SIGNED	126	129	-2.3%	147	-14.3%


Average Price Per Square Foot



HOUSES

	JAN 2022	DEC 2021	% CHANGE	JAN 2021	% CHANGE
AVERAGE SALE PRICE	\$1,104,185	\$915,079	20.7%	\$820,255	34.6%
MEDIAN SALE PRICE	\$999,000	\$860,000	16.2%	\$775,000	28.9%
AVERAGE PRICE PER SQUARE FOOT	\$524	\$496	5.6%	\$436	20.2%
AVERAGE DAYS ON MARKET	85	111	-23.4%	114	-25.4%
AVERAGE DISCOUNT	3%	6%		7%	
INVENTORY	889	849	4.7%	923	-3.7%
CONTRACTS SIGNED	122	115	6.1%	137	-10.9%

COMPASS



Compass makes no representations or warranties, express or implied, with respect to future market conditions or prices of residential product at the time the subject property or any competitive property is complete and ready for occupancy or with respect to any report, study, finding, recommendation or other information provided by Compass herein. Moreover, no warranty, express or implied, is made or should be assumed regarding the accuracy, adequacy, completeness, legality, reliability, merchantability or fitness for a particular purpose of any information, in part or whole, contained herein. All material is presented with the understanding that Compass shall not be deemed to provide legal, accounting or other professional services. This is not intended to solicit the purchase or sale of any property. Any and all such warranties are hereby expressly disclaimed. Equal Housing Opportunity.

© Compass. All Rights Reserved. This information may not be copied, used or distributed without Compass' consent.